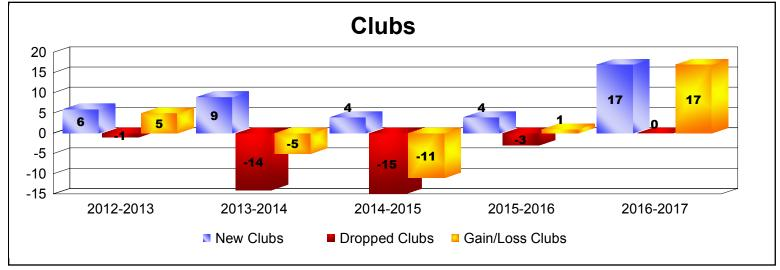
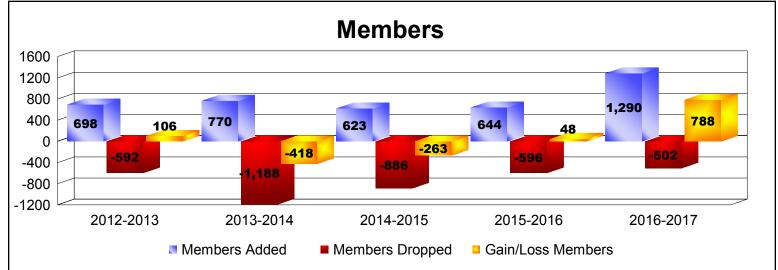
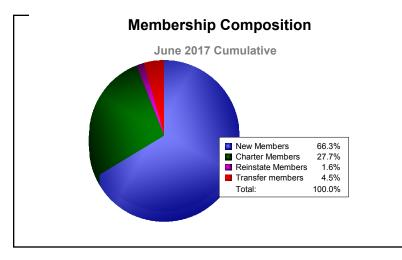
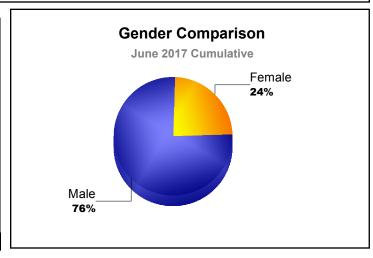
District 321C1 As of June 2017 Cumulative

Year	New Clubs	Dropped Clubs	Gain/ Loss Clubs	New Members	Charter Members	Reinstate Members	Transfer Members	Total Member Added	Total Members Dropped	Gain/ Loss Members
2012-2013	6	-1	5	469	152	70	7	698	-592	106
2013-2014	9	-14	-5	391	271	88	20	770	-1188	-418
2014-2015	4	-15	-11	367	138	109	9	623	-886	-263
2015-2016	4	-3	1	358	172	67	47	644	-596	48
2016-2017	17	0	17	855	357	20	58	1290	-502	788
Average	8	-7	1	488	218	71	28	805	-753	52









MBR0065 Page 1 of 1 7/21/2017 12:50:16PM